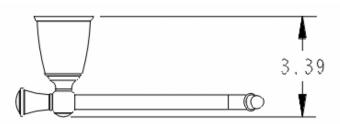
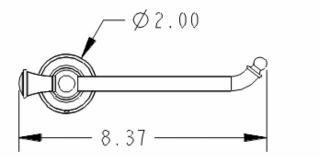
Castleby Technical Specification Paper Holder YB2508

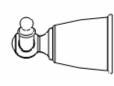
Stock Numbers:

- q YB2508CH Paper Holder Chrome Finish Wholesale Packaging
- q YB2508CP Paper Holder Chrome & Polished Brass Finish Wholesale Packaging
- YB2508STP Paper Holder Satine or Satine & Polished Brass Finish Wholesale Packaging
- q YB2508BN Paper Holder Brushed Nickel Finish Wholesale Packaging

Dimensions:







Materials:

Paper Holder is constructed of zinc.

Installation Instructions:

- Place metal bracket at desired position on the wall. Position slots to be vertical.
- One at a time, place each anchor screw through the bracket, centered in the hole. Using a Phillips screwdriver, turn the anchor screw while applying pressure. Screw will self drill and tap into drywall.
- 3. Do not over tighten.
- 4. Place the post with the setscrew down, over mounting bracket. Tighten the setscrew at the bottom of the base.

Cleaning Instructions:

To preserve the fine finish of this product, clean only with a soft damp cloth. Dry well. Do not use commercial or abrasive cleaners.

Stock Number:	Paper Holder
By CSI Bath Furnishings	



25300 AL MOEN DRIVE • NORTH OLMSTED, OH 44070 CORPORATE HEADQUARTERS: (800) 321-8809 • FAX: (800) 848-6636 INTERNATIONAL: (440) 962-2000 • FAX: (440) 962-2726 CUSTOMER SERVICE (USA): 800-882-0116 • FAX: (888) 379-2720 WWW.CSI.MOEN.COM

©Copyright Creative Specialties International 2006

Literature #BA1104