

SPECIFICATIONS

There is more than one version of this model. Page down to identify the version you have.

DESCRIPTION

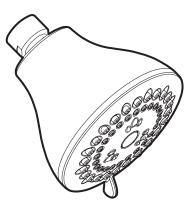
- Fixed mount showerhead
- Chrome finish
- 1/2" IPS connection

OPERATION

- 4 functions
- Rotate outer ring to select function **FLOW**
- Design to deliver 2.5 gpm (9.5 L/min)max at 80 psi **STANDARDS**
- Third party certified to ASME A112.18.1/ CSA B125.1 and all applicable requirements referenced therein

WARRANTY

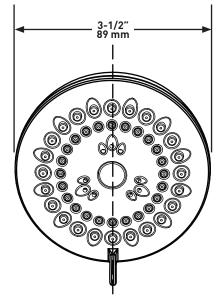
- Lifetime limited warranty against leaks, drips and finish defects to the original homeowner
- 10 year limited warranty when used in a multifamily installation
- 5 year limited warranty when used in a commercial installation Visit www.moen.com/support for complete details and limitations

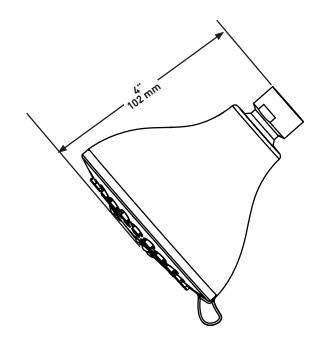


Adler™

4-Function Showerhead

MODELS: 23026 Series





100000000

PC15031

6/21/2024 : Released 01

MOEN®

SPECIFICATIONS

DESCRIPTION

- Fixed mount showerhead
- Chrome finish
- 1/2" IPS connection

OPERATION

- 4 functions
- Rotate outer ring to select function **FLOW**
- Designed to deliver 1.75 gpm (6.6 L/min) MAX at 80 psi (for models manufactured after 3/1/18)
- Designed to deliver 2.0 gpm (7.6 L/min) MAX at 80 psi (for models manufactured before 3/1/18)

STANDARDS

- Third party certified to Watersense®,ASME A112.18.1/ CSA B125.1 and all applicable requirements referenced therein
- Products marked with 1.75 gpm are compliant with California water efficiency regulations

WARRANTY

- Lifetime limited warranty against leaks, drips and finish defects to the original homeowner
- 10 year limited warranty when used in a multifamily installation

• 5 year limited warranty when used in a commercial installation Visit www.moen.com/support for complete details and limitations



Adler™

4-Function Showerhead

MODELS: 23026EP Series

