

Buy it for looks. Buy it for life.®

There is more than one version of this model. Page down to identify the version you have.

## **DESCRIPTION**

- Metal construction with finish identified by suffix
- 1/2" IPS connections will accept standard ball nose connection for 3/8" tubing
- Installation through 3 holes, 1" min. diameter, and 4" on center
- · Includes pop-up waste assembly

#### **OPERATION**

- Lever handles
- Maximum handle rotation angle is 90° to full on
- Hot side counterclockwise to open (clockwise to close)
- · Cold side clockwise to open (counterclockwise to close)

## **FLOW**

- Water usage is limited to the maximum flow rates as indicated by the corresponding product markings
  - 1.2 gpm max (4.5 L/min) at 60 psi

## **CARTRIDGE**

- 1234 Duralast® cartridge
- · Nonmetallic and stainless steel material

#### **STANDARDS**

- Third party certified at WaterSense®, ASME A112.18.1/CSA B125.1, and all applicable requirements referenced therein including NSF 61/9 & 372
- Products marked with 1.2 gpm are compliant with California water efficiency regulations
- · Complies with California Proposition 65 and with the Federal Safe Drinking Water Act
- ADA for lever handles

#### WARRANTY

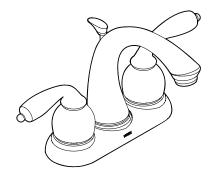
- Lifetime limited warranty against leaks, drips and finish defects to the original homeowner
- 10 year limited warranty when used in a multifamily installation
- 5 year limited warranty when used in a commercial installation

Visit www.moen.com/support for complete details and limitations

### **OPTIONS** (See Illustrated Parts page)

Thin and thick deck mounting hardware kits available

# **Specifications**



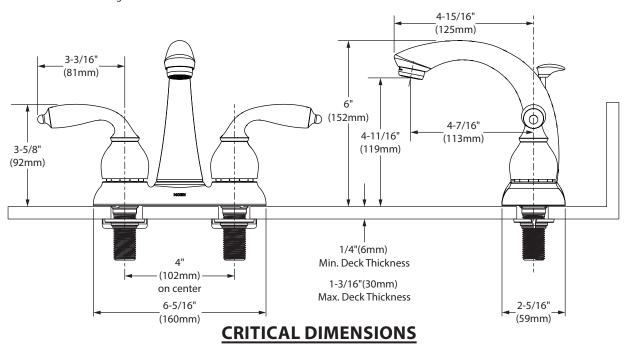
**BAYHILL** 

**Two-Handle 4" Centerset Lavatory Faucet** 

#### **Models:**

CA84292 series includes pop-up waste





(DO NOT SCALE)

FOR MORE INFORMATION CALL: 1-800-BUY-MOEN www.moen.com



Buy it for looks. Buy it for life.®

## **DESCRIPTION**

- Metal construction with finish identified by suffix
- 1/2" IPS connections will accept standard ball nose connection for 3/8" tubing
- Installation through 3 holes, 1" min. diameter, and 4" on center
- · Includes pop-up waste assembly

#### **OPERATION**

- · Lever handles
- Maximum handle rotation angle is 90° to full on
- Hot side counterclockwise to open (clockwise to close)
- Cold side clockwise to open (counterclockwise to close)

## **FLOW**

- Water usage is limited to the maximum flow rates as indicated by the corresponding product markings
  - o 1.2 gpm max (4.5 L/min) at 60 psi
  - ° 1.5 gpm max (5.7 L/min) at 60 psi

## **CARTRIDGE**

- 1224 cartridge
- · Nonmetallic and stainless steel material

#### **STANDARDS**

- Third party certified at WaterSense®, ASME A112.18.1/CSA B125.1, and all applicable requirements referenced therein including NSF 61/9 & 372
- Products marked with 1.2 gpm are compliant with California water efficiency regulations
- Complies with California Proposition 65 and with the Federal Safe Drinking Water Act
- ADA 🖒 for lever handles

#### WARRANTY

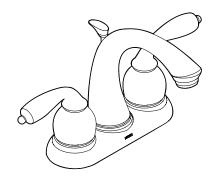
- Lifetime limited warranty against leaks, drips and finish defects to the original homeowner
- 10 year limited warranty when used in a multifamily installation
- 5 year limited warranty when used in a commercial installation

Visit www.moen.com/support for complete details and limitations

## **OPTIONS** (See Illustrated Parts page)

· Thin and thick deck mounting hardware kits available

## **Specifications**



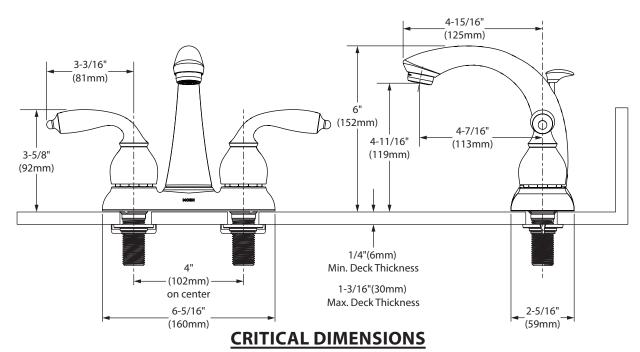
**BAYHILL**<sup>™</sup>

**Two-Handle 4" Centerset Lavatory Faucet** 

#### **Models:**

CA84292 series includes pop-up waste





(DO NOT SCALE)

FOR MORE INFORMATION CALL: 1-800-BUY-MOEN www.moen.com