

Buy it for looks. Buy it for life.®

There is more than 1 version of this model. Page down to identify the version you have.

### **DESCRIPTION**

- Chrome plated metal construction
- 1/2" IPS connections
- Includes metal/polypropylene pop-up type waste assembly for model 84403; less waste assembly for model 84402

### **OPERATION**

- Lever handles
- · Handles rotate toward spout to open

## **FLOW**

- Water usage is limited to these maximum flow rates as indicated by the corresponding product markings
  - 1.2 gpm max (4.5L/min) at 60 psi
  - 1.5 gpm max (5.7L/min) at 60 psi

### **CARTRIDGE**

- 1224 cartridge design
- Nonmetallic and stainless steel material

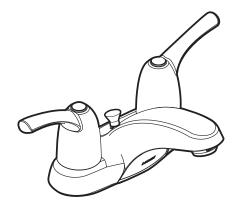
### **STANDARDS**

- Third party certified to WaterSense®, ASME A112.18.1/CSA B125.1 and all applicable requirements referenced therein
- Certified to NSF 61/9 & 372
- Products marked with 1.2 gpm are compliant with California water efficiency regulations
- Complies with California Proposition 65 and with the Federal Safe Drinking Water Act
- ADA for lever handle

### WARRANTY

- Lifetime limited warranty against leaks, drips and finish defects to the original consumer purchaser
- 5 year warranty if used in commercial installations

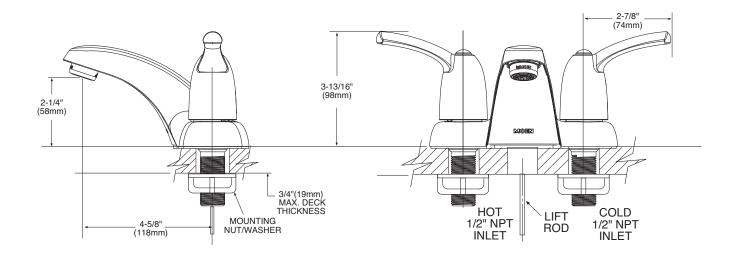
# Specifications



# MOEN® Two-Handle Lavatory Faucet

Models: 84403, CA84403 84402, Discontinued

**NOTE:** This faucet is designed to be installed thru 3 holes, 1" min. dia.

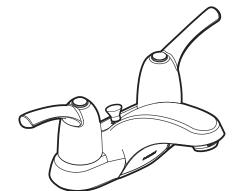


## **CRITICAL DIMENSIONS**

(DO NOT SCALE)



# Specifications



# MOEN® Two-Handle Lavatory Faucet

Models: 84403, CA84403 84402, Discontinued

**NOTE:** This faucet is designed to be installed thru 3 holes, 1" min. dia.

## **DESCRIPTION**

- · Chrome plated metal construction
- 1/2" IPS connections
- Includes metal/polypropylene pop-up type waste assembly for model 84403; less waste assembly for model 84402

### **OPERATION**

- Lever handles
- · Handles rotate toward spout to open

#### **FLOW**

Flow is limited to 1.5 gpm max (5.7 L/min) at 60 psi

### **CARTRIDGE**

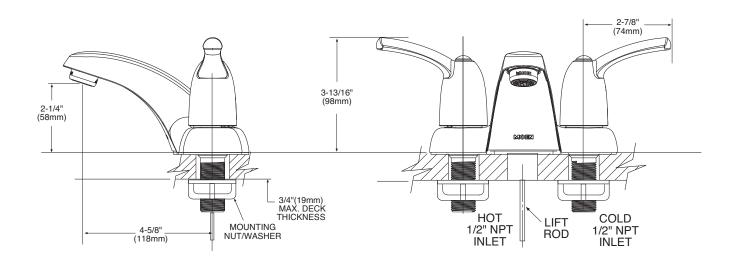
- 1224 cartridge design
- Nonmetallic and stainless steel material

#### **STANDARDS**

- Third party certified to WaterSense,® ASME A112.18.1/CSA B125.1, and all applicable requirements referenced therein including NSF 61/9
- Contains no more than 0.25% weighted average lead content
- Complies with California Proposition 65 and with the Federal Safe Drinking Water Act
- ADA 🔥 for lever handle

### **WARRANTY**

- Lifetime limited warranty against leaks, drips and finish defects to the original consumer purchaser
- 5 year warranty if used in commercial installations



# **CRITICAL DIMENSIONS**

(DO NOT SCALE)