# **MOEN**<sup>®</sup>

There is more than one version of this model. Page down to identify the version you have.

### **DESCRIPTION**

- Metal construction with various finishes identified by suffix
- Flexible supply lines with 3/8" compression fittings
- Includes metal pop-up waste assembly
- Option 3-hole deck plate (escutcheon) available (sold separately)
- Includes Red/Blue Temperature Indicators

### **OPERATION**

- · Lever style handle
- Temperature controlled by 100° arc of handle travel

### **FLOW**

- Water usage is limited to these maximum flow rates as indicated by the corresponding product markings
  - ° 1.2 gpm max (4.5L/min) at 60 psi

## **CARTRIDGE**

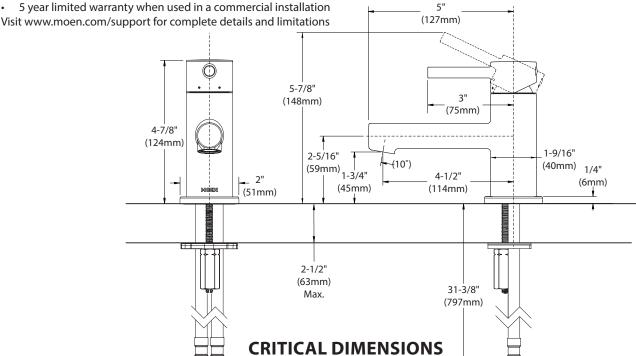
- 1255™ Duralast™ cartridge
- Nonmetallic/nonferrous and ceramic material

#### **STANDARDS**

- Third party certified to WaterSense,® ASME A112.18.1/CSA B125.1, and all applicable requirements referenced therein
- Certified to NSF 61/9 & 372
- Products marked with 1.2 gpm are compliant with California water efficiency regulations
- Complies with California Proposition 65 and with the Federal Safe Drinking Water Act
- ADA for lever handle


## WARRANTY

- Lifetime limited warranty against leaks, drips and finish defects to the original homeowner
- 10 year limited warranty when used in a multifamily installation



(DO NOT SCALE)

# **Specifications**



ALIGN™ Single-Handle Lavatory Faucet

Models: 6191 series

**NOTE:** THIS FAUCET IS DESIGNED TO BE INSTALLED THROUGH 1 HOLE, 1-1/4" MIN. DIA.



B/M/000 SPC14105 30000349000 behased 05

FOR MORE INFORMATION CALL: 1-800-BUY-MOEN

# **MOEN**<sup>®</sup>

## **DESCRIPTION**

- · Metal construction with various finishes identified by suffix
- Flexible supply lines with 3/8" compression fittings
- Includes metal pop-up waste assembly
- Option 3-hole deck plate (escutcheon) available (sold separately)
- Includes Red/Blue Temperature Indicators

### **OPERATION**

- · Lever style handle
- Temperature controlled by 100° arc of handle travel

## **FLOW**

• Flow is limited to 1.5 gpm max (5.7L/min) at 60 psi

### **CARTRIDGE**

- 1255™ Duralast™ cartridge
- · Nonmetallic/nonferrous and ceramic material

#### **STANDARDS**


- Third party certified to WaterSense,\* ASME A112.18.1/CSA B125.1, and all applicable requirements referenced therein including NSF61/9 & 372
- Complies with California Proposition 65 and with the Federal Safe Drinking Water Act
- ADA **6** for lever handle

### WARRANTY

- Lifetime limited warranty against leaks, drips and finish defects to the original homeowner
- 10 year limited warranty when used in a multifamily installation
- 5 year limited warranty when used in a commercial installation

Visit www.moen.com/support for complete details and limitations

# **Specifications**



ALIGN™ Single-Handle Lavatory Faucet

Models: 6191 series

**NOTE:** THIS FAUCET IS DESIGNED TO BE INSTALLED THROUGH 1 HOLE, 1-1/4" MIN. DIA.



